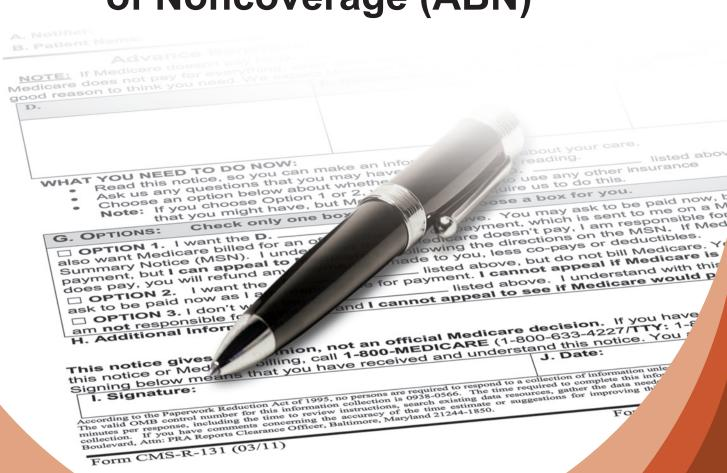
DEPARTMENT OF HEALTH AND HUMAN SERVICES Centers for Medicare & Medicaid Services



Advance Beneficiary Notice of Noncoverage (ABN)



DISCLAIMERS

This booklet was current at the time it was published or uploaded onto the web. Medicare policy changes frequently so links to the source documents have been provided within the document for your reference.

This booklet was prepared as a service to the public and is not intended to grant rights or impose obligations. This booklet may contain references or links to statutes, regulations, or other policy materials. The information provided is only intended to be a general summary. It is not intended to take the place of either the written law or regulations. We encourage readers to review the specific statutes, regulations, and other interpretive materials for a full and accurate statement of their contents.

MEDICARE LEARNING NETWORK® (MLN)

Your feedback is important to us and we use your suggestions to help us improve our educational products, services and activities and to develop products, services and activities that better meet your educational needs. To evaluate Medicare Learning Network® (MLN) products, services and activities you have participated in, received, or downloaded, please go to http://go.cms.gov/MLNProducts and in the left-hand menu click on the link called 'MLN Opinion Page' and follow the instructions. Please send your suggestions related to MLN product topics or formats to MLN@cms.hhs.gov.

TABLE OF CONTENTS

WHAT IS AN ABN?	1
WHEN MUST I ISSUE AN ABN?	3
WHEN MAY I ISSUE A VOLUNTARY ABN?	4
WHEN AM I PROHIBITED FROM ISSUING AN ABN?	5
HOW DO I ISSUE A VALID ABN?	5
HOW DO I COMPLETE AN ABN?	8
EXAMPLE OF AN ABN	. 11
WHAT DO I DO WITH THE ABN?	. 12
WHAT IF I FAIL TO ISSUE A MANDATORY ABN OR ISSUE A DEFECTIVE ABN?.	. 13
WHAT CLAIM REPORTING MODIFIERS DO I USE?	. 13
RESOURCES	. 14

The Centers for Medicare & Medicaid Services (CMS) implemented the Advance Beneficiary Notice of Noncoverage (ABN), Form CMS-R-131, to inform Part B and certain Part A Original Medicare beneficiaries when Medicare may deny payment for an item or service. This booklet provides information to help health care professionals understand the Medicare requirements for when and how to issue an ABN.

Please note:

The information in this publication applies only to the Medicare Fee-For-Service Program (also known as Original Medicare).

WHAT IS AN ABN?

An ABN, Form CMS-R-131, is a standardized notice you or your designee must issue to a Medicare beneficiary before providing certain Medicare Part B (outpatient) or Part A (limited to hospice, home health agencies [HHAs], and Religious Nonmedical Healthcare Institutions only) items or services. You must issue the ABN when:

- You believe Medicare may not pay for an item or service;
- Medicare usually covers the item or service; and
- Medicare may not consider the item or service medically reasonable and necessary for this patient in this particular instance.

Hospices, HHAs, and Durable Medical Equipment (DME) suppliers must also follow additional guidelines for ABN issuance (listed on pages 3–4).

You should only provide ABNs to beneficiaries enrolled in Original (Fee-For-Service) Medicare. ABNs allow beneficiaries to make informed decisions about whether to get services and accept financial responsibility for those services if Medicare does not pay. The ABN serves as proof the beneficiary knew prior to getting the service that Medicare might not pay. If you do not issue a valid ABN to the beneficiary when Medicare requires it, you cannot bill the beneficiary for the service and you may be financially liable if Medicare doesn't pay.

You may also use the ABN as an optional (voluntary) notice to alert beneficiaries of their financial liability prior to providing care that Medicare never covers. ABN issuance is not required to bill a beneficiary for an item or service that is not a Medicare benefit and never covered.

What's New?

Effective December 9, 2013, the ABN is replacing the Home Health Agency Advance Beneficiary Notice (HHABN), Form CMS-R-296 Option Box 1. For more information and specific requirements for HHAs and for ABN issuance guidelines for therapy services, refer to http:// www.cms.gov/Outreach-and-Education/Medicare-Learning-Network-MLN/MLNMatters Articles/Downloads/MM8403.pdf and http://www.cms.gov/Outreachand-Education/Medicare-Learning-Network-MLN/MLNMatters Articles/Downloads/MM8404.pdf on the CMS website

Medical Necessity

Medicare defines medical necessity as services that are:

- Reasonable and necessary;
- For the diagnosis or treatment of an illness or injury or to improve the functioning of a malformed body member; and
- Not excluded under another provision of the Medicare Program.

For information related to Medicare coverage, regulations, and processes, visit http://www.cms.gov/Medicare/Coverage/CoverageGenInfo on the CMS website.

How Do I Know When Medicare Might Not Pay?

Medicare limits coverage of certain items and services by the diagnosis. If the diagnosis on the claim is not one Medicare covers for the item or service, Medicare will deny the claim. An ABN must be issued prior to furnishing a usually covered item or service when the diagnosis doesn't support medical necessity.

What Are Medicare Coverage Policies?

Limited coverage may result from National Coverage Determinations (NCDs) or Local Coverage Determinations (LCDs). **Medicare expects you to know both current NCDs and LCDs**. NCDs describe whether Medicare pays for specific medical items, services, treatment procedures, or technologies. In the absence of an NCD, LCDs indicate which items and services Medicare considers reasonable, medically necessary, and appropriate. In most cases, the availability of this information indicates you knew, or should have known, Medicare would deny the item or service as not medically necessary.

The Medicare Coverage Database (MCD) at http://www.cms.gov/Medicare-Coverage-Database contains all NCDs and LCDs, local policy articles, and proposed NCD decisions. You may find published NCDs at http://www.cms.gov/Regulations-and-Guidance/Guidance/Manuals/Internet-Only-Manuals-IOMs-Items/CMS014961.html on the CMS website. You may view official versions of LCDs by contractor, State, or alphabetically at http://www.cms.gov/Medicare-Coverage-Database on the CMS website.

ICD-9-CM Coding

All services reported to the Medicare Program by health care professionals must demonstrate medical necessity through the use of International Classification of Diseases, 9th Revision, Clinical Modification (ICD-9-CM) diagnostic coding carried to the highest level of specificity for the date of service. For dates of service on or after October 1, 2014, you will use the International Classification of Diseases, 10th Edition, Clinical Modification/Procedure Coding System (ICD-10-CM/PCS). For more information, visit http://www. cms.gov/Medicare/Coding/ICD10 on the CMS website.

What Are Frequency Limits?

Some Medicare-covered services are subject to frequency limitations. A frequency limit means Medicare will pay for only a certain quantity of a specific item or service in a given time period for a particular diagnosis. If you believe that an item or service may exceed frequency limitations, you must issue an ABN prior to providing the item or service to the beneficiary.

If you do not know the number of times the beneficiary got a service within a specific time frame, you can try to get this information from the beneficiary or other providers involved in his or her care. Otherwise, contact your Medicare Administrative Contractor (MAC). For your MAC contact information, visit <a href="http://www.cms.gov/Research-Statistics-Data-and-Systems/Monitoring-Programs/Medicare-FFS-Compliance-Programs/Review-Contractor-Directory-Interactive-Map on the CMS website. Alternatively, you may use the Health Insurance Portability and Accountability Act (HIPAA) Eligibility Transaction System (HETS) (270/271) to determine if a Medicare beneficiary met the frequency limits from another provider during the calendar year. For more information on HETS 270/271, visit http://www.cms.gov/Research-Statistics-Data-and-Systems/CMS-Information-Technology/HETSHelp on the CMS website.

Key Points For Health Care Providers

- You must issue an ABN to the beneficiary **prior to** providing care that Medicare may not cover because it is not medically reasonable and necessary in this particular case.
- In situations where the ABN is required:
 - Medicare permits you to bill the beneficiary after the beneficiary signs a valid ABN indicating his or her choice to get the item or service and accept financial liability, and
 - If you do not issue an ABN or Medicare finds the ABN invalid, you may not bill the beneficiary for the services, and you may be financially liable if Medicare does not pay.
- You may not use ABNs to charge a beneficiary for a component of a service when Medicare makes full payment through a bundled payment.
- Medicare prohibits you from using an ABN to transfer liability to the beneficiary when Medicare would otherwise pay for items and services.
- When you issue the ABN as a voluntary notice, the beneficiary does not check an option box or sign and date the notice.
- The ABN is issued for items and services covered under Part B. It is only issued for Part A care provided by hospices, HHAs, and Religious Nonmedical Healthcare Institutions.

WHEN MUST I ISSUE AN ABN?

Mandatory ABN Uses

You must issue an ABN when:

- You expect Medicare to deny payment for an item or service because it is not reasonable and necessary under Medicare Program standards;
- Medicare considers the care to be custodial care:
- Outpatient therapy services are in excess of therapy cap amounts and do not qualify for a therapy cap exception;
- A patient is not terminally ill (for hospice providers only); or
- Home health services requirements are not met: for example, the individual is not confined to the home or does not need intermittent skilled nursing care (for HHA providers).



Refer to the "What Claim Reporting Modifiers Do I Use?" section at the end of this booklet for information on claim modifiers associated with mandatory ABN use.

Common reasons for Medicare to deny an item or service as not medically reasonable and necessary include care that is:

- Experimental and investigational or considered "research only";
- Not indicated for diagnosis and/or treatment in this case;

- Not considered safe and effective: or
- More than the number of services Medicare allows in a specific period for the corresponding diagnosis.

Additional mandatory requirements apply to DME suppliers. DME suppliers must issue an ABN before providing the beneficiary with items or services if:

- The provider violated the prohibition against unsolicited telephone contacts;
- The supplier has not met supplier number requirements;
- The supplier is a non-contract supplier providing an item listed in a competitive bidding area; or
- Medicare requires an advance coverage determination.

Non-Contract DME Suppliers

To be a valid ABN, the beneficiary must understand the meaning of the notice. Non-contract suppliers must explain to the beneficiary that Medicare will pay for the item if it is obtained from a different supplier in the area. For more information, refer to http://www.cms.gov/
Outreach-and-Education/Medicare-Learning-Network-MLN/MLN
Products/DownloadsDME_Non
contract_Factsheet_ICN900925.pdf
on the CMS website.

WHEN MAY I ISSUE A VOLUNTARY ABN?

Voluntary ABN Uses

Medicare does not require ABNs for statutorily excluded care or for services Medicare never covers. However, in these situations, you may issue an ABN voluntarily. Refer to the "What Claim Reporting Modifiers Do I Use?" section at the end of this booklet for information on claim modifiers associated with voluntary ABN use.

Examples of Medicare Program exclusions include:

- Charges made to the Medicare Program for services furnished by a physician or supplier to his or her immediate relatives or members of his or her household;
- Cosmetic surgery, unless required for prompt repair of accidental injury or for improvement of a malformed body member;
- Eye exams for the purpose of prescribing, fitting, or changing eyeglasses or contact lenses in the absence of disease or injury to the eye;
- Hearing aids and routine hearing examinations;
- Personal comfort items;
- Routine dental services (that is, care, treatment, filling, removal, or replacement of teeth);
- Routine foot care (that is, cutting or trimming corns or calluses, unless inflamed or infected; routine hygiene or palliative care or trimming of nails);
- Routine immunizations (except influenza, pneumococcal, and hepatitis B vaccinations; specific regulations regarding beneficiary responsibility apply for these services);
- Services furnished or paid by government institutions;
- Services resulting from acts of war; and
- Supportive devices for the feet.



WHEN AM I PROHIBITED FROM ISSUING AN ABN?

What Is the Routine Notice Prohibition?

Medicare prohibits you from issuing ABNs on a routine basis (that is, where there is no reasonable basis to expect that Medicare may not cover the item or service). You must ensure a reasonable basis exists for noncoverage associated with the issuance of each ABN. As long as proper evidence supports each ABN use, you will not be violating the routine notice prohibition.

What Are Some Exceptions to the Routine Notice Prohibition?

ABNs may be routinely issued in the following circumstances:

- Experimental items and services;
- Items and services with frequency limitations for coverage;
- Medical equipment and supplies denied because the supplies had no supplier number or the supplier made an unsolicited telephone contact; or
- Services that are always denied for medical necessity.

What About a Beneficiary in a Medical Emergency or Under Great Duress?

You should not obtain an ABN from a beneficiary in a medical emergency or under great duress (that is, compelling or coercive circumstances). ABN use in the emergency room or during ambulance transports may be appropriate in some cases for a medically stable beneficiary with no immediate health issues.

HOW DO I ISSUE A VALID ABN?

When Do I Issue an ABN?

Three triggering events may prompt you to issue an ABN. They are:

- Initiations:
- Reductions; and
- Terminations.

Initiations

An initiation occurs at the beginning of a new patient encounter, start of a plan of care, or beginning of treatment. If you believe at initiation that Medicare will not cover certain otherwise covered items or services because they are not reasonable and necessary, you must issue an ABN prior to the beneficiary receiving the noncovered care.

May I Use an ABN to Bill a Beneficiary for Services Denied Due to a Medically Unlikely Edit (MUE)?

No, you cannot use an ABN to shift liability and bill the beneficiary for the services denied due to an MUE. For more information on MUEs, visit http://www.cms.gov/Medicare/
Coding/NationalCorrectCodInitEd/MUE.html on the CMS website.

Reductions

A reduction occurs when a component of care decreases (for example, frequency or duration of a service). An ABN should not be issued every time there is a reduction in care. You must issue an ABN prior to delivery of care if a reduction occurs, but the beneficiary wants to continue to receive the care that is no longer considered medically reasonable and necessary.

Terminations


A termination is the discontinuation of certain items or services. You only need to issue an ABN at termination if the beneficiary wants to continue receiving care that is no longer medically reasonable and necessary.

Who Issues the ABN when Multiple Entities Render Care?

When multiple entities render care, Medicare does not require you to issue separate ABNs. Any party involved in the delivery of care can issue the ABN when:

- There are separate "ordering" and "rendering" providers (for example, a physician orders a laboratory test and an independent laboratory delivers the ordered tests);
- One health care provider delivers the "technical" component and the other the "professional" component of the same service (for example, radiological test that an independent diagnostic testing facility renders and a physician interprets); or
- The entity that obtains the signature on the ABN differs from the entity that bills for the service (for example, when one laboratory refers a specimen to another laboratory, which then bills Medicare for the test).

In these situations, you may enter the names of more than one entity in the header of the ABN as long as the beneficiary can clearly identify whom to contact for billing questions.



NOTE: Regardless of who issues the ABN, Medicare holds the billing entity responsible for effective issuance.

How Do I Format an ABN?

You must issue the ABN in the standardized notice format, and it cannot exceed one page in length. However, Medicare permits attachments for listing additional items and services. If you use an attachment sheet, the attachments must allow for clear matching of the items or services in question with the reason that a denial is expected and cost estimate information.


You must use a visually high-contrast combination of dark ink on a pale background, and the print should be readable to the beneficiary.

Medicare permits limited customization, such as preprinting information in certain blanks of the ABN. For more information, refer to the "Medicare Claims Processing Manual," Chapter 30, Section 50 at http://www.cms.gov/Regulations-and-Guidance/Guidance/Manuals/Downloads/clm 104c30.pdf on the CMS website.

How Do I Effectively Issue an ABN?

Medicare considers issuance of an ABN effective when the notice is:

- Issued (preferably in person) to and comprehended by a suitable recipient;
- Completed on the approved, standardized ABN with all required blanks completed;
- Provided far enough in advance of potentially noncovered items or services to allow sufficient time for the beneficiary to consider available options;
- Explained in its entirety with all questions related to the ABN answered; and
- Signed and dated by the beneficiary or his or her representative after he or she selected one option box on the ABN.



If you issue ABNs on an electronic screen, you must ask the beneficiary if he or she prefers a paper version and issue a paper ABN if that is preferred. Regardless of whether the ABN is signed electronically or on paper, you must give the beneficiary a paper copy.

To Whom Should I Issue an ABN?

You should issue the ABN to:

- The Medicare beneficiary; or
- The Medicare beneficiary's representative for the purposes of getting notice under applicable State or other law.

You and the beneficiary must each retain one copy of the signed ABN. If you maintain Electronic Medical Records (EMRs), you may scan the signed hard copy for retention.

How Do I Issue an ABN Other Than In Person?

In circumstances when issuing an ABN in person is not possible, you may issue an ABN through the following means and according to HIPAA policies:

- Direct telephone;
- E-mail;
- Mail; or
- Secure fax machine.

When you do not issue the ABN in person, document the contact in the beneficiary's records. For Medicare to consider the issuance of an ABN effective, the beneficiary should not dispute such contact. You must follow telephone contacts immediately by either a hand-delivered, mailed, e-mailed, or faxed ABN. The beneficiary or the beneficiary's representative must sign and retain the ABN and send a copy of the signed ABN to you for retention in the beneficiary's record.

Keep a copy of the unsigned ABN on file while awaiting receipt of the signed ABN. If the beneficiary fails to return a signed copy, document the initial contact and subsequent attempts to obtain a signature in appropriate records or on the ABN.

HOW DO I COMPLETE AN ABN?

For the ABN and instructions on its use, visit http://www.cms.gov/Medicare/Medicare-General-Information/BNI/ABN.html on the CMS website. You can find an example of an ABN on page 11 of this booklet

The ABN consists of 5 sections and 10 blanks, which must appear in the following order from top to bottom. The letters refer to the corresponding blanks in the ABN form that you or the beneficiary must complete. The letters are for guidance purposes and should be removed from the ABN prior to issuance.

Notifier(s) (A)

- Place your name, address, and telephone number at the top of the ABN.
- If the billing and notifying entities differ, you may give the name of more than one entity in the notifier area. However, the beneficiary must be able to identify which entity to contact for billing questions.

Patient Name (B)

• You must enter the first and last name of the beneficiary getting the ABN. You should also use the middle initial if it appears on the beneficiary's Medicare card.

Identification Number (C)

- This field is optional and can include an identifier such as a medical record number or date of birth.
- Medicare numbers, Health Insurance Claim Numbers (HICNs), or Social Security Numbers (SSNs) must not appear on the ABN.

Body (D)

• List the general description of what you believe may not be covered by Medicare on the blank lines of the "NOTE." A commonly used descriptor for blank D is "Items/services."

Table (D, E, F)

- Blank (D)
 - For the table header, insert the same general description language as used in the "D" blanks in the paragraph above.

- In the table, list the specific items or services you believe to be noncovered.
 - For upgrades, list the excess component(s) of the item or service for which you expect a denial.
 - For repetitive or continuous noncovered care, specify the frequency and/or duration of the item or service.
 - For reduction in service, provide enough additional information so beneficiaries understand the nature of the reduction.

Reason Medicare May Not Pay (E)

- Explain in beneficiary-friendly language why you believe Medicare may not cover each item or service. Commonly used reasons for noncoverage are:
 - Medicare does not pay for this test for your condition.
 - Medicare does not pay for this test as often as this (denied as too frequent).
 - Medicare does not pay for experimental or research use tests.

NOTE: To be a valid ABN, at least one reason must apply to each item or service listed. You may apply the same reason for noncoverage to multiple items.

Estimated Cost (F)

- You must complete the Estimated Cost block to ensure the beneficiary receives all available information to make an informed decision about whether to obtain potentially noncovered services
- You must make a good faith effort to insert a reasonable estimate for all the items or services listed. In general, Medicare expects the estimate will fall within \$100 or 25 percent of the actual costs, whichever is greater. Examples of acceptable estimates include, but are not limited to, the following:
 - For a service that costs \$250:
 - "Between \$150–\$300"; or
 - "No more than \$500."
- You can bundle routinely grouped multiple items or services into a single-cost estimate.

Options (G)

The beneficiary, or his or her representative, must choose only one of the three options listed. Medicare does not permit you to make this selection. (However, home health agencies caring for dual eligibles may direct beneficiaries on option selection in accordance with State directives. For more information, see http://www.cms.gov/Outreach-and-Education/Medicare-Learning-Network-MLN/MLNMattersArticles/Downloads/MM8597.pdf.)

If the beneficiary chooses Option 1:

The beneficiary wants to get the item or services at issue and accepts financial responsibility. He or she agrees to make payment now, if required. You must submit a claim to Medicare that will result in a payment decision that the beneficiary can appeal.

NOTE: If the beneficiary needs a Medicare claim denial for a secondary insurance plan to cover the service, the beneficiary should select Option 1.

If the beneficiary chooses Option 2:

The beneficiary wants to get the item or services at issue and accepts financial responsibility. He or she agrees to make payment now, if required. When the beneficiary chooses this option, you do not file a claim, and there are no appeal rights.

You will not violate mandatory claims submission rules under Section 1848 of the Social Security Act (the Act) when you do not submit a claim to Medicare at the beneficiary's written request.

• If the beneficiary chooses Option 3:

The beneficiary does not want the care in question and cannot be charged for any items or services listed. You do not file a claim, and there are no appeal rights.

Additional Information (H)

You may use this space to provide additional clarification or information that may be useful to the beneficiary. For example:

- A statement advising the beneficiary to notify his or her health care provider about certain tests ordered but not received;
- An additional dated witness signature; or
- Other necessary annotations.

Medicare assumes you made annotations on the same date as that appearing with the beneficiary's signature unless you include a separate date with the annotation.

Signature and Date Box (I, J)

Once the beneficiary reviews and understands the information contained in the ABN, the beneficiary, or his or her representative, should complete the Signature and Date box.

Signature (I)

The beneficiary, or the beneficiary's representative, must sign the ABN to indicate he or she got the ABN and understands its contents. If a representative signs, he or she should indicate "representative" after his or her signature and print the name if it isn't legible.

Date (J)

The beneficiary, or the beneficiary's representative, must write the date he or she signed the ABN. If the beneficiary experiences physical difficulty writing and requests assistance in completing this box, the notifier may insert the date.

Beneficiary Refuses to Complete or Sign the ABN

If the beneficiary refuses to choose an option or refuses to sign the ABN, you should annotate the original copy of the ABN indicating the refusal to sign or choose an option. You may list any witnesses to the refusal on the ABN, although Medicare does not require this. If a beneficiary refuses to sign a properly issued ABN, you should consider not furnishing the item or service unless the consequences (health and safety of the beneficiary or civil liability in case of harm) prevent this option.

EXAMPLE OF AN ABN

For an example of an ABN, see below.

B. Patient Name:	C. Identification Number:	
Advance Ben	eficiary Notice of Noncoverage (ABN)	
	for D. below, you may have to pay.	
	hing, even some care that you or your health care provider	
D.	/e expect Medicare may not pay for the D F. Estima	
υ.	Cost	itou
WHAT YOU NEED TO DO NOV		
	can make an informed decision about your care.	
	at you may have after you finish reading. about whether to receive the D. listed abo	
	ion 1 or 2, we may help you to use any other insurance	<i>т</i> е.
	ve, but Medicare cannot require us to do this.	
	one box. We cannot choose a box for you.	
	listed above. You may ask to be paid now, bu	
	official decision on payment, which is sent to me on a Med	ııcar
	erstand that if Medicare doesn't pay, I am responsible for ledicare by following the directions on the MSN. If Medica	-
	ayments I made to you, less co-pays or deductibles.	Е
	listed above, but do not bill Medicare. You m	21/
	ponsible for payment. I cannot appeal if Medicare is not be	
	D listed above. I understand with this choice	
	t, and I cannot appeal to see if Medicare would pay.	C I
H. Additional Information:	i, and i cannot appear to see it inculcate weath pay.	
	not an official Medicare decision. If you have other ques	
	I 1-800-MEDICARE (1-800-633-4227/ TTY : 1-877-486-204	
,	ve received and understand this notice. You also receive a	cop
I. Signature:	J. Date:	
e valid OMB control number for this information co	o persons are required to respond to a collection of information unless it displays a valid OMB co- collection is 0938-0566. The time required to complete this information collection is estimated	to ave
nutes per response, including the time to review ins	structions, search existing data resources, gather the data needed, and complete and review th	e infon
lection. If you have comments concerning the acc	ccuracy of the time estimate or suggestions for improving this form, please write to: CMS,	

WHAT DO I DO WITH THE ABN?

In general, you should keep the ABN for 5 years from the date-of-care delivery when no other requirements under State law apply. Medicare requires you to keep a record of the ABN in all cases, including those cases in which the beneficiary declined the care, refused to choose an option, or refused to sign the ABN. Electronic retention of the ABN is acceptable. You may scan the signed version of the ABN for the electronic medical record and give the paper copy to the beneficiary.

What If the Beneficiary Changes His or Her Mind?

After completing and signing the ABN, if the beneficiary changes his or her mind, you should present the previously completed ABN to the beneficiary and request he or she annotate the original ABN. The annotation must include a clear indication of his or her new option selection along with his or her signature and date of annotation. In situations where you cannot present the ABN to the beneficiary in person, you may annotate the form to reflect the beneficiary's new choice and immediately forward a copy of the annotated ABN to the beneficiary to sign, date, and return.

NOTE: In either situation, you must provide a copy of the annotated ABN to the beneficiary as soon as possible.

When Do I Need to Issue Another ABN for an Extended Course of Treatment?

You may issue a single ABN to cover an extended course of treatment if the ABN identifies all items and services and the duration of the period of treatment for which you believe Medicare will not pay. If the beneficiary receives an item or service during the course of treatment that you did not list on the ABN and Medicare may not cover it, you must issue a separate ABN.

A single ABN for an extended course of treatment remains valid for no more than 1 year. If the extended course of treatment continues after a year's duration, you must issue a new ABN.

May I Collect Payment from the Beneficiary?

A beneficiary's agreement to be responsible for payment on an ABN means the beneficiary agrees to pay for expenses out of pocket or through any insurance other than Medicare. You may bill and collect funds for noncovered items or services immediately after the beneficiary signs an ABN. If Medicare ultimately denies payment, you retain the funds collected.

If Medicare pays all or part of the claim for items or services previously paid by the beneficiary or if Medicare finds you liable, you must refund the beneficiary the proper amount in a timely manner. Medicare considers refunds timely when made within 30 days after you get the Remittance Advice from Medicare or within 15 days after a determination on an appeal if you or the beneficiary files an appeal.

If you do not issue a valid ABN to the beneficiary when required by Medicare, you cannot bill the beneficiary for the service and you may be financially liable.

WHAT IF I FAIL TO ISSUE A MANDATORY ABN OR ISSUE A DEFECTIVE ABN?

You will likely be **financially liable** for items or services if you knew, or should have known, Medicare would not pay for a usually covered item or service and you fail to issue an ABN or issue a defective ABN. In these cases, you **cannot collect funds from the beneficiary**, and Medicare requires you to make prompt refunds if you previously collected payment.

WHAT CLAIM REPORTING MODIFIERS DO I USE?

The following are claim modifiers associated with ABN use. For specific instructions on filing claims associated with ABNs, refer to the "Medicare Claims Processing Manual," Chapter 1, Section 60 at http://www.cms.gov/Regulations-and-Guidance/Guidance/Manuals/Downloads/clm 104c01.pdf on the CMS website.

GA Waiver of Liability Statement Issued as Required by Payer Policy, Individual Case

Use this modifier to report when you issue a mandatory ABN for a service as required and it is on file. You do not need to submit a copy of the ABN, but you must have it available on request.

GX Notice of Liability Issued, Voluntary Under Payer Policy

Use this modifier to report when you issue a voluntary ABN for a service Medicare never covers because it is statutorily excluded or is not a Medicare benefit. You may use this modifier in combination with modifier GY.

GY Item or Service Statutorily Excluded, Does Not Meet the Definition of Any Medicare Benefit

Use this modifier to report that Medicare statutorily excludes the item or service or the item or service does not meet the definition of any Medicare benefit. You may use this modifier in combination with modifier GX.

GZ Item or Service Expected to Be Denied as Not Reasonable and Necessary

Use this modifier to report when you expect Medicare to deny payment of the item or service due to a lack of medical necessity and no ABN was issued.

RESOURCES

For more information on ABNs, refer to the table below.

ABN Resources

Resource	Description and Website
ABN Forms and Instructions	For ABN manual instructions and ABN Form CMS-R-131, visit http://www.cms.gov/Medicare/Medicare-General-Information/BNI/ABN.html on the CMS website, or scan the Quick Response (QR) code on the right with your mobile device.
	For more information about ABN rules and the financial liability protections (FLP) provisions of the Act, refer to http://www.cms.gov/Regulations-and-Guidance/Guidance/Manuals/Downloads/clm104 http://www.cms.gov/guidance/Guidance/Manuals/Downloads/clm104 http://www.cms.gov/guidance/Manuals/Downloads/clm104 http://www.cms.gov/guidance/manuals/downloads/clm20 http://www.g
	For more information about customizing forms and filing claims associated with ABNs, refer to http://www.cms.gov/Regulations-and-guidance/Guidance/Manuals/Downloads/clm104c01.pdf on the CMS website.
Medicare Coverage	The MCD assists you with the latest information related to NCDs and LCDs, local policy articles, and proposed NCD decisions. For the MCD, visit http://www.cms.gov/Medicare-Coverage-Database on the CMS website.
	For information related to coverage and important links, visit the Medicare Coverage Center at http://www.cms.gov/Medicare/Coverage/CoverageGenInfo on the CMS website.
	The online CMS Internet-Only Manuals (IOMs) include CMS' program issuances, day-to-day operating instructions, policies, and procedures based on statutes, regulations, guidelines, models, and directives. For the NCD Manual, visit the IOM web page at http://www.cms.gov/Regulations-and-Guidance/Guidance/Manuals/Internet-Only-Manuals-IOMs-Items/CMS014961.html on the CMS website.
MM7821, "Advance Beneficiary Notice of Noncoverage (ABN), Form CMS-R-131, Updated Manual Instructions"	For Medicare Learning Network® (MLN) Matters® Article MM7821 on the ABN, refer to http://www.cms.gov/Outreach-and-Education/Medicare-Learning-Network-MLN/MLNMattersArticles/Downloads/MM7821.pdf on the CMS website.

ABN Resources (cont.)

Resource	Description and Website
MM8403, "Home Health Change of Care Notice (HHCCN), Form CMS-10280, Manual Instructions"	For MLN Matters® Article MM8403 on the Home Health Change of Care Notice, refer to http://www.cms.gov/Outreach-and-Education/Medicare-Learning-Network-MLN/MLNMattersArticles/Downloads/MM8403.pdf on the CMS website.
MM8404, "Advance Beneficiary Notice of Noncoverage (ABN), Form CMS-R-131"	For MLN Matters® Article MM8404 on the Advance Beneficiary Notice of Noncoverage, refer to http://www.cms.gov/Outreach-and-Education/Medicare-Learning-Network-MLN/MLNMattersArticles/Downloads/MM8404.pdf on the CMS website.
MLN Guided Pathways (GPs)	For more information about the Beneficiary Notices Initiative (BNI), refer to the "Medicare Billing – Beneficiary Notices Initiative (BNI)" section in the "MLN Guided Pathways: Basic Medicare Resources for Health Care Professionals, Suppliers, and Providers" booklet at http://www.cms.gov/Outreach-and-Education/Medicare-Learning-Network-MLN/MLNEdWebGuide/Guided_Pathways.html on the CMS website.

This page intentionally left blank.







The Medicare Learning Network® (MLN), a registered trademark of CMS, is the brand name for official information health care professionals can trust. For additional information, visit the MLN's web page at http://go.cms.gov/MLNGenInfo on the CMS website.

Check out CMS on:

